

Soo Line Road Number SOO LINE 67267



This box car red 40' drop bottom gondola has large white "S00 LINE" lettering with white stenciling and runs on black Bettendorf trucks. Built in June 1953, this is one of 100 odd-numbered cars in series 67201-67399. A few of these hard working cars survived into the 1980s. Many cars from this series were used for wood products and operated between paper mills in Wisconsin.

NEW PULPWOOD LOAD!





Conoco Road Number CONX 50004



This pale blue 50' auto box car with double side doors, end doors, and wood roofwalk displays the red and white CONOCO logo, has white lettering and runs on black Bettendorf trucks. Conoco, Inc., was an American oil company founded in 1875 as the Continental Oil and Transportation Company. Originally based in Ogden, Utah, the main office was later moved to Ponca City, Oklahoma, when in 1929, Marland Oil Company acquired the assets of Continental Oil Company. At that time Marland Oil changed its name to Continental Oil Company.





Department of Defense Road Number DODX 39829



This heavyweight depressed-center flat car with covered military load is painted Navy gray with black stenciling. It was serviced in March 1985 and runs on black Buckeye trucks. In the mid-1970s, the Department of Defense acquired 23 depressed-center flat cars and renumbered them into series 39810-39832. These cars are equipped with a permanently applied container and framework as an enclosure for the freight. All 23 cars remain in service today.

<u>COVERED MILITARY LOAD!</u>





Burlington Northern Road Number BN 223939



This 50' rib side box car with double doors, short ladders and no roofwalk is painted green with a large white BN herald, reporting marks and lettering. It was built in July 1980 and serviced in June 1994. It runs on black roller bearing trucks. 223939 is part of a group of 100 50' box cars built in 1980 and numbered into series 223900-223999.



#030 00 200...\$20.95



McCloud River Railroad Road Number MR 9149



This dark blue 60' 8" Thrall® centerbeam flat car has white lettering and runs on black Barber® roller bearing trucks. Built by Thrall® Manufacturing Co., this series has been spotted on the rails primarily in the western U.S., but a few have made it deep into the Midwest and even as far east as Virginia. By the early 1980s almost all lumber was moving on bulkhead flatcars. However, lumber producers prefer the centerbeam flat cars over all other lumber-hauling cars because of their ease of loading and the amount of lumber that can be loaded on one car.

LUMBER LOAD!





Canadian Series Caboose Road Number CAN 13



Micro-Trains is proud to release the Canadian Series caboose designed to run with your Canadian Province & Territory Series collection. Painted red and white with red maple leaf and green 'Canada,' it bears the slogan 'From Sea to Sea.' This caboose will display nicely with your set, or bring up the end of your Canadian car consist.



#100 00 160...\$27.15





This 50' flat car with fishbelly sides and side mount brakewheel carries a concrete beam load. It's painted box car red with white lettering and Rio Grande speed lettering. It was built in March 1956 by American Car & Foundry and runs on Bettendorf trucks. This car is one of a 100-car roster of class FM flat cars built for the D&RGW. It is an example of the general purpose flat car with simple deck and a minimal amount of load securing equipment.

NEW/CONCRETE BEAM/LOAD!



D&RGW is a registered trademark of the Union Pacific

#045 00 060...\$15.30

Reading **Road Number RDG 83005**



This 33' twin bay hopper with offset sides is painted black with the red, white and black herald Anthracite herald and white lettering. It runs in Bettendorf trucks. This car built by Bethlehem Steel Company in Johnstown, PA in January of 1955. The Philadelphia and Reading Railroad Co. formed in 1842 to haul anthracite to Philadelphia. It became the Reading Co. in 1924 and remained primarily a coal hauler until its takeover by Conrail in 1976.



#055 00 310...\$17.95









This 30' flat car is painted box car red with white lettering. It was built in the early 1900s, serviced in March 1960 and runs on Bettendorf trucks. Originally built for the Colorado and Southern as stock cars, these cars were stripped down to their decks and used as flat cars on the White Pass & Yukon. Since the WP&Y did not interchange with any other railroads, there was no need for elaborate lettering schemes on its rolling stock.



STATES OF THE UNION SERIES





Micro-Trains is bringing the excitement of the States of the Union Series to Z scale! The series will begin with the Illinois State Car, with the following states releasing each month in no particular order. Don't miss out on this popular series; place your order with your dealer today!

Pre-orders will be accepted on the Illinois car only.

Pre-order deadline is December 31st.

Call today to place State Cars 2-50 on your standing order.



COMING JUNE 2008

* N scale car used for representational purposes only.

#502 00 501...\$22.95



Milwaukee Road Road Numbers 800 / 801



Each of these GP9 locomotives is painted black with a wide orange band and large white road number with red, white and black 'Milwaukee Road' logo on the cab side. They wear the third paint scheme applied to them during their lives on the Milwaukee Road. An EMD GP9 (also known as a "Dash 9" for short) is a 4-axle diesel locomotive built by General Motors Electro-Motive Division between January 1954 and August 1963. 3,436 examples of this locomotive model were built for American railroads.



#982 01 041...\$185.95 #982 01 042...\$185.95



Illinois Central Gulf Road Numbers ICG 416084 / ICG 416108



These 40' box cars with sliding Superior doors, short ladders and no roofwalks are painted orange with large black and white logo and black lettering. They were built in June 1957 at the Illinois Central's Centralia Shop and serviced in October 1972. They run on Bettendorf trucks. Cars from this 340-car series were ex-Illinois Central 3000 series XM box cars. They were renumbered into road series 416017-416356.





Canadian Pacific Road Numbers CPI 317137 / CPI 317161



These 60' bulkhead flat cars are painted CP Action Red with white lettering, and roll on black roller bearing trucks. Built in November 1973 by Marine Industries, these class FB 61' 8" bulkhead flat cars are part of a 200-car fleet. The reporting mark 'CPI' indicates these cars are restricted to international service only and are not to be loaded for domestic points. The cars were leased from North American Car Company by CP Rail.



#527 00 031...\$20.45 #527 00 032...\$20.45



New York Central Road Numbers NYC 45335 / NYC 45358



These 50' box cars with double Youngstown doors are painted box car red with large New York Central "Early Bird" logo and black lettering. They were built in April 1957 by Despatch Shops, Inc., and run on Bettendorf trucks. These cars were part of a group of 1900 XM class box cars numbered into road series 45000-46899. They're stenciled in the "New York Central — Early Bird Fast Freight Service" scheme.



Canadian Province & Territory Series


FT B Powered Loco

The Canadian series FT B unit powered locomotive is designed to complement your Canadian Province & Territory Series. Along with the FT A unit, and soon-to-beavailable caboose, this series will prove to be an exciting addition to your collection or layout.

ACCEPTING PRE-ORDERS THROUGH DECEMBER 31st/

Coming June 2008!

#987 02 561...\$99.95



*Artwork shown for representational purposes only



Micro-Track® Expansion Set

Track Set includes:

- (1) 110mm straight track
- (1) 110mm feeder track w/ electrical clip and wire
- (1) Left manual turnout
- (1) Right manual turnout
- (1) 110mm straight track w/ cut for left turnout
- (1) 110mm straight track w/ cut for right turnout
- (2) r490mm 13° curved track
- (8) r195mm 45° curved track
- (4) r220mm 45° curved track






Z Scale Structures

- Laser-cut micro-thin ply construction
- Individual board details and structural supports
- Easy assembly
- Clearly illustrated instructions

NOW AVAILABLE!

Loading Dock #799 90 901...\$11.95 Tool Shed #799 90 902...\$13.95 Livestock Pen #799 90 903...\$13.95





Claus House

Mr. & Mrs. Claus surely delight in their cozy village home, which features delicate icicles, a stone chimney and a welcoming wreath on the bright red front door.

#960 07 001

Reindeer Barn

Dasher and Dancer and all of Santa's reindeer reside in this rustic barn, with a stunning stone silo, exquisitely detailed stall doors and windows and decorative wreaths.

#960 07 002

Elf Lodge

A jolly snowman welcomes visitors to the Elf Lodge, a stunning village building with Christmas lights, hand-detailed dormer windows and a sturdy red brick chimney.

#960 07 003

North Pole Train Station

Based on an ornate building in Hood River, OR, our North Pole Train Station is decked for the season, with Christmas lights, colorful wreaths and sacks of presents and holiday greetings.

#960 07 004

Candy Cane Kitchen

You can almost smell peppermint puffing from the chimney of the quaint Candy Cane Kitchen, with candy-striped porch posts and a full tank of candy syrup on the back porch.

#960 07 005

Mrs. Claus' Cookies

Tanks of sugar and spice lend a festive air to Mrs. Claus' Cookies house, where fun-shaped cookies are displayed in the warmly lit window and the front door is always open for business.

#960 07 006

North Pole Post Office

Our village Post Office is ready for Dear Santa letters, with a classic navy blue drop off box, shiny silver mail boxes, and a charming second floor balcony covered with snow.

#960 07 007

Sleigh Repair Shop

Santa's bright red sleigh gets a pre-Christmas tune-up at the Sleigh Repair Shop, which features detailed pane windows, a snow covered roof and a welcoming wreath on the front door.

#960 07 008

Toy Factory

The village centerpiece, our Toy Factory is a stunning combination of stone clock tower, icicle-bedecked eaves, exquisite stonework and detailed window panes — and multicolored smokestacks reaching for the sky.

#960 07 009

Covered Bridge

Festive garland and colorful wreaths decorate the sides of this quaint wooden Covered Bridge, which links the village base unit with the corner unit.

#960 09 052

Village Square Christmas Tree It's Lighted!

No village is complete without a Christmas tree, and ours feature hand-painted lights, bright baubles and sparkling gold stars, perfect for a gathering of village carolers!

#960 09 051

Center & Corner Bases

The center and corner base pieces provide the perfect snowfield setting for your North Pole Village structures.

North Pole Premium Pack

Includes: Table-Top Town North Pole Village (13 pc. set), Table-Top 'N Track, North Pole Central Train Set.

#960 00 100

North Pole Central Train Set

Set includes: NPC Life-Like® GP-20 Loco, Toy Factory Transfer car, Egg Nog Delivery car, Sugar & Spice Cookie Car and Letters to Santa Mail Car.

#993 21 731

Set of Six Accessory Trees

Plant a village forest with this set of six snowy pine trees. Set features three pairs of trees, each pair a different size, for added variety.

#960 09 057

Table-Top 'N Track (legged) #960 01 100

Table-Top 'N Track #960 01 110



Micro-Seasons

Visit us at www.micro-seasons.com to shop our entire Micro-Seasons® product line.

New Z Train Sets

Sets Featuring MTL GP35 Locos:

Conrail

#994 03 280 **\$279.95**

Southern Pacific®

#994 03 290 **\$279.95**

Rock Island

#994 03 300 **\$289.95**

Sets Featuring MTL GP9 Locos:

Northern Pacific®

#994 03 310...**\$299.95**

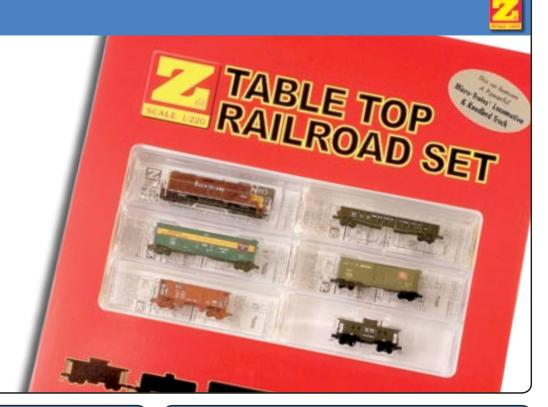
Canadian National

#994 03 320...\$299.95

Each Set Includes:

- Locomotive and M.O.W. Caboose
- 4 assorted Micro-Trains® Freight Cars
- Oval Track Layout (apprx. 17" x 20")
- Rerailer Ramp

All Z sets now feature Micro-Track®



N Scale Loads





NEW! 60' Bulkhead Flat Car Pipe Loads #499 43 930 (2-pack)...\$8.95



Crane Body Loads #499 43 929 (3-pack)...\$12.55



#499 43 928 (3-pack)...\$12.55



Z Scale Loads





NEW! 60' Bulkhead Flat Car Plywood Loads #1 & #2 #799 43 912 (4-pack)...\$12.55



Scrap Iron Load #3 #799 43 907 (3-pack)...\$12.55



50' Gondola Stone Loads #799 43 911 (3-pack)...\$12.55





Soon-To-Be-Out





40' Standard Box Car, Plug Door Virginia State Car • Rd# VA 1788 Item #021 00 406...\$ 19.85



40' Standard Box Car, Plug Door **Rhode Island State Car •** Rd# Rl 1790 **Item #021 00 409...\$ 19.85**



40' Standard Box Car, Plug Door

Delaware State Car • Rd# DE 1787

Item #021 00 414...\$ 19.85





39' Singel Dome Tank Car **Diamond Chemicals** • Rd# GATX 74350 **Item #065 00 190...\$ 19.95**



39' Single Dome Tank Car **Pittsburg & Lake Erie •** Rd# P&LE X103001 **Item #065 00 570...\$ 19.65**



89'4" COFC Flat Car Canadian Pacific w/Containers • Rd# CP 521135 Item #072 00 230...\$ 36.60



50' Standard Box Car, Single Door, w/o Roofwalk

Delaware & Hudson • Rd# D&H 27073

Item #077 00 060...\$ 18.80



89' Tri-Level Closed Auto Rack
CSX* • Rd# TTGX 902071
Item #111 00 112...\$ 36.90

Dealer Alert!

The following rolling stock is no longer available from Micro-Trains.

Please remove these items from your price list.

N Scale

025 00 680 Wisconsin Central 038 00 406 Navy Series USS Gilbert Islands 075 00 060 Canadian Forest Products 083 00 010 Union Pacific* 085 00 021 New York Central 093 00 030 New York Central 094 00 220 Pennsylvania 094 00 250 Chesapeake & Ohio* 094 00 270 Kansas City Southern 111 00 090 Southern 111 00 102 Burlington Northern Santa Fe HOn3 Scale Colorado & Southern 850 00 051 Colorado & Southern 855 00 012 Colorado & Southern 7 Scale Colorado & Southern 500 00 431 Chicago Great Western 500 00 432 Chicago Great Western 507 00 380 Burlington Northern 510 00 160 Canadian National 522 00 140 Canadian National 531 00 010 Atchison, Topeka & Santa Fe 531 00 011 Atchison, Topeka & Santa Fe 531 00 013 Atchison, Topeka & Santa Fe 538 00 041 40' Modern Log Car	21501	12 Days Partridge in a Pear Tree
075 00 060 Canadian Forest Products 083 00 010 Union Pacific* 085 00 021 New York Central 094 00 220 Pennsylvania 094 00 250 Chesapeake & Ohio* 094 00 270 Kansas City Southern 111 00 090 Southern 111 00 102 Burlington Northern Santa Fe HOn3 Scale Colorado & Southern 850 00 051 Colorado & Southern 855 00 012 Colorado & Southern 7 Scale Chicago Great Western 500 00 431 Chicago Great Western 507 00 380 Burlington Northern 510 00 160 Canadian National 522 00 140 Canadian National 531 00 010 Atchison, Topeka & Santa Fe 531 00 012 Atchison, Topeka & Santa Fe 531 00 013 Atchison, Topeka & Santa Fe	025 00 680	Wisconsin Central
083 00 010 Union Pacific* 085 00 021 New York Central 093 00 030 New York Central 094 00 220 Pennsylvania 094 00 250 Chesapeake & Ohio* 094 00 270 Kansas City Southern 111 00 090 Southern 111 00 102 Burlington Northern Santa Fe HOn3 Scale Colorado & Southern 850 00 051 Colorado & Southern 855 00 012 Colorado & Southern Z Scale Colorado & Southern 500 00 431 Chicago Great Western 507 00 380 Burlington Northern 507 00 380 Burlington Northern 510 00 160 Canadian National 522 00 140 Canadian National 531 00 010 Atchison, Topeka & Santa Fe 531 00 012 Atchison, Topeka & Santa Fe 531 00 013 Atchison, Topeka & Santa Fe	038 00 406	Navy Series USS Gilbert Islands
085 00 021 New York Central 093 00 030 New York Central 094 00 220 Pennsylvania 094 00 250 Chesapeake & Ohio° 094 00 270 Kansas City Southern 111 00 090 Southern 111 00 102 Burlington Northern Santa Fe HOn3 Scale Colorado & Southern 850 00 051 Colorado & Southern 855 00 012 Colorado & Southern Z Scale Chicago Great Western 500 00 431 Chicago Great Western 507 00 380 Burlington Northern 510 00 160 Canadian National 522 00 140 Canadian National 531 00 010 Atchison, Topeka & Santa Fe 531 00 012 Atchison, Topeka & Santa Fe 531 00 013 Atchison, Topeka & Santa Fe	075 00 060	Canadian Forest Products
093 00 030 New York Central 094 00 220 Pennsylvania 094 00 250 Chesapeake & Ohio* 094 00 270 Kansas City Southern 111 00 090 Southern 111 00 102 Burlington Northern Santa Fe HOn3 Scale Colorado & Southern 850 00 051 Colorado & Southern 855 00 012 Colorado & Southern Z Scale Chicago Great Western 500 00 431 Chicago Great Western 507 00 380 Burlington Northern 507 00 160 Canadian National 522 00 140 Canadian National 531 00 010 Atchison, Topeka & Santa Fe 531 00 011 Atchison, Topeka & Santa Fe 531 00 013 Atchison, Topeka & Santa Fe	083 00 010	Union Pacific®
094 00 220 Pennsylvania 094 00 250 Chesapeake & Ohio° 094 00 270 Kansas City Southern 111 00 090 Southern 111 00 102 Burlington Northern Santa Fe HOn3 Scale S50 00 051 850 00 052 Colorado & Southern 855 00 012 Colorado & Southern Z Scale Chicago Great Western 500 00 431 Chicago Great Western 507 00 380 Burlington Northern 510 00 160 Canadian National 522 00 140 Canadian National 531 00 010 Atchison, Topeka & Santa Fe 531 00 012 Atchison, Topeka & Santa Fe 531 00 013 Atchison, Topeka & Santa Fe	085 00 021	New York Central
094 00 250 Chesapeake & Ohio* 094 00 270 Kansas City Southern 111 00 090 Southern 111 00 102 Burlington Northern Santa Fe HOn3 Scale Colorado & Southern 850 00 051 Colorado & Southern 855 00 012 Colorado & Southern Z Scale Chicago Great Western 500 00 431 Chicago Great Western 507 00 380 Burlington Northern 510 00 160 Canadian National 522 00 140 Canadian National 531 00 010 Atchison, Topeka & Santa Fe 531 00 012 Atchison, Topeka & Santa Fe 531 00 013 Atchison, Topeka & Santa Fe	093 00 030	New York Central
094 00 270 Kansas City Southern 111 00 090 Southern 111 00 102 Burlington Northern Santa Fe HOn3 Scale S50 00 051 Colorado & Southern 850 00 052 Colorado & Southern 855 00 012 Colorado & Southern Z Scale Chicago Great Western 500 00 431 Chicago Great Western 507 00 380 Burlington Northern 510 00 160 Canadian National 522 00 140 Canadian National 531 00 010 Atchison, Topeka & Santa Fe 531 00 012 Atchison, Topeka & Santa Fe 531 00 013 Atchison, Topeka & Santa Fe	094 00 220	Pennsylvania
Southern 111 00 102	094 00 250	Chesapeake & Ohio®
Burlington Northern Santa Fe HOn3 Scale So 00 051 Colorado & Southern 850 00 052 Colorado & Southern 855 00 012 Colorado & Southern Z Scale Chicago Great Western 500 00 431 Chicago Great Western 507 00 380 Burlington Northern 510 00 160 Canadian National 522 00 140 Canadian National 531 00 010 Atchison, Topeka & Santa Fe 531 00 012 Atchison, Topeka & Santa Fe 531 00 013 Atchison, Topeka & Santa Fe	094 00 270	Kansas City Southern
HOn3 Scale 850 00 051 Colorado & Southern 850 00 052 Colorado & Southern 855 00 012 Colorado & Southern Z Scale Chicago Great Western 500 00 431 Chicago Great Western 507 00 380 Burlington Northern 510 00 160 Canadian National 522 00 140 Canadian National 531 00 010 Atchison, Topeka & Santa Fe 531 00 011 Atchison, Topeka & Santa Fe 531 00 013 Atchison, Topeka & Santa Fe 531 00 013 Atchison, Topeka & Santa Fe	111 00 090	Southern
850 00 051 Colorado & Southern 850 00 052 Colorado & Southern 855 00 012 Colorado & Southern Z Scale Chicago Great Western 500 00 431 Chicago Great Western 507 00 380 Burlington Northern 510 00 160 Canadian National 522 00 140 Canadian National 531 00 010 Atchison, Topeka & Santa Fe 531 00 012 Atchison, Topeka & Santa Fe 531 00 013 Atchison, Topeka & Santa Fe	111 00 102	Burlington Northern Santa Fe
850 00 052 Colorado & Southern 855 00 012 Colorado & Southern Z Scale Chicago Great Western 500 00 431 Chicago Great Western 507 00 380 Burlington Northern 510 00 160 Canadian National 522 00 140 Canadian National 531 00 010 Atchison, Topeka & Santa Fe 531 00 011 Atchison, Topeka & Santa Fe 531 00 012 Atchison, Topeka & Santa Fe 531 00 013 Atchison, Topeka & Santa Fe	HOn3 Scale	
855 00 012 Colorado & Southern Z Scale Chicago Great Western 500 00 431 Chicago Great Western 507 00 380 Burlington Northern 510 00 160 Canadian National 522 00 140 Canadian National 531 00 010 Atchison, Topeka & Santa Fe 531 00 011 Atchison, Topeka & Santa Fe 531 00 012 Atchison, Topeka & Santa Fe 531 00 013 Atchison, Topeka & Santa Fe	850 00 051	Colorado & Southern
Z Scale 500 00 431 Chicago Great Western 500 00 432 Chicago Great Western 507 00 380 Burlington Northern 510 00 160 Canadian National 522 00 140 Canadian National 531 00 010 Atchison, Topeka & Santa Fe 531 00 011 Atchison, Topeka & Santa Fe 531 00 012 Atchison, Topeka & Santa Fe 531 00 013 Atchison, Topeka & Santa Fe	850 00 052	Colorado & Southern
500 00 431 Chicago Great Western 500 00 432 Chicago Great Western 507 00 380 Burlington Northern 510 00 160 Canadian National 522 00 140 Canadian National 531 00 010 Atchison, Topeka & Santa Fe 531 00 011 Atchison, Topeka & Santa Fe 531 00 012 Atchison, Topeka & Santa Fe 531 00 013 Atchison, Topeka & Santa Fe	855 00 012	Colorado & Southern
500 00 432 Chicago Great Western 507 00 380 Burlington Northern 510 00 160 Canadian National 522 00 140 Canadian National 531 00 010 Atchison, Topeka & Santa Fe 531 00 011 Atchison, Topeka & Santa Fe 531 00 012 Atchison, Topeka & Santa Fe 531 00 013 Atchison, Topeka & Santa Fe	Z Scale	
507 00 380 Burlington Northern 510 00 160 Canadian National 522 00 140 Canadian National 531 00 010 Atchison, Topeka & Santa Fe 531 00 011 Atchison, Topeka & Santa Fe 531 00 012 Atchison, Topeka & Santa Fe 531 00 013 Atchison, Topeka & Santa Fe	500 00 431	Chicago Great Western
510 00 160 Canadian National 522 00 140 Canadian National 531 00 010 Atchison, Topeka & Santa Fe 531 00 011 Atchison, Topeka & Santa Fe 531 00 012 Atchison, Topeka & Santa Fe 531 00 013 Atchison, Topeka & Santa Fe	500 00 432	Chicago Great Western
522 00 140 Canadian National 531 00 010 Atchison, Topeka & Santa Fe 531 00 011 Atchison, Topeka & Santa Fe 531 00 012 Atchison, Topeka & Santa Fe 531 00 013 Atchison, Topeka & Santa Fe	507 00 380	Burlington Northern
531 00 010 Atchison, Topeka & Santa Fe 531 00 011 Atchison, Topeka & Santa Fe 531 00 012 Atchison, Topeka & Santa Fe 531 00 013 Atchison, Topeka & Santa Fe	510 00 160	Canadian National
531 00 011 Atchison, Topeka & Santa Fe 531 00 012 Atchison, Topeka & Santa Fe 531 00 013 Atchison, Topeka & Santa Fe	522 00 140	Canadian National
531 00 012	531 00 010	Atchison, Topeka & Santa Fe
531 00 013 Atchison, Topeka & Santa Fe	531 00 011	Atchison, Topeka & Santa Fe
· · · · · · · · · · · · · · · · · · ·	531 00 012	Atchison, Topeka & Santa Fe
538 00 041 40′ Modern Log Car	531 00 013	Atchison, Topeka & Santa Fe
	538 00 041	40' Modern Log Car



First Class

357 Rogue River Parkway P.O. Box 1200 Talent, OR 97540-1200 J.S.A. Email: mtl@micro-trains.com



The ACL, B&O, Seaboard Air Line, Seaboard Coast Line, Chessie, Chesapeake & Ohio, Louisville and Nashville, and Western Maryland are the property of CSX Transportation Inc.

Visit Us At The Show

World's Greatest Hobby on Tour

Sacramento • California January 5 & 6, 2008

Sacramento Convention Center Sacramento, CA

San Diego · California January 12 & 13, 2008

> Del Mar Fairgrounds Del Mar, CA

Amherst Railway Society

January 26th & 27th, 2008

States Exposition Fairgrounds West Springfield, MA

